
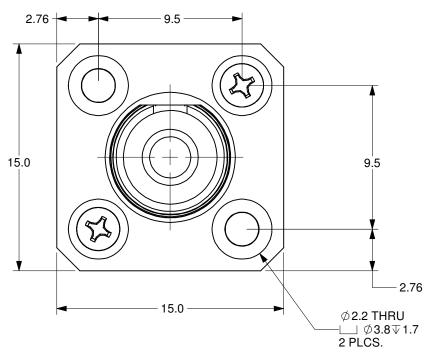
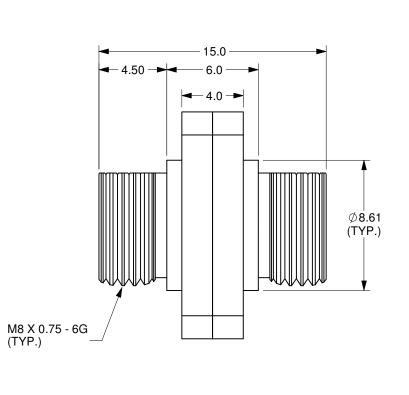


 \triangleleft







		Α	N/A	ORIGINAL ISS	SUE				K.S.	27-AUG-2013
METRIC		REV.	ECR REF#	DESCRIPTION	V				ENG. BY	DATE
DRAWN BY: K. SINA	2/10/14	UNLESS NOTED OTHERWISE, DII ARE IN MILLIMETERS, INCHES SQUARE BRACKETS, AND TOLE APPLY AS SHOWN BELOV		S ARE IN LERANCES	1 OPTI-		0 10	219 WESTBROOK ROAD OTTAWA, ONTARIO CANADA KOA 1L0	PART BARCODE #.	
CHECKED BY: NASSER	27-NOV-2013	BASIC	INCHES	CIMAL PLACES	01000		1834			
M/S CHECKED BY: D	DATE:	DIMENSION BELOW 4 OVER 4 MILLIMET		.XXX ±.005 ±.01	UMITED	www.ozoptics.com				
NASSER	27-NOV-2013	BASIC DECIMAL PLAC DIMENSION .X		DIMAL PLACES .XX	DESC.	FC/FC Sleeve-Thru Connector Adaptor w/Square Flange & Chain Cap				
PROJECTION:		OVER 101.6 ±.50 ±.20 ANGULAR DIMENSIONS		PART NO.	V	wSquare Flange	e & Chain Cap		lan.	
CONFIDENTIAL THIS PRINT IS THE EXCLUSIVE PROPERTY OF OZ OPTICS AND MUST BERETURNED UPON REQUEST. UNAUTHORIZED USE, MANUFACTUREOR REPRODUCTION IN WHOLE OR IN PART IS PROHIBITED.		BASIC DIMENSION ALL ANGLES	X ±2.5	X.X * ±0.5*	TAIT NO.	BULK-03-SP				A
		SURFACE FINISH	MILL 125i	-	SIZE: B	DWG.#	1001-3129	SHEET 1 OF 1	SCALE:	2:1